SCHOOL PLACE PLANNING – UPDATE – SEPTEMBER 2022

Committee name	Children, Families & Education Select Committee
Officer reporting	Vikram Hansrani – Education & SEND
Papers with report	None
Ward	All

SUMMARY

- 1. The Committee are scheduled to receive school place planning updates as this is a key statutory function of the Council as a local education authority (LA) and involves liaison with all schools and Trusts in the borough, and with neighbouring LAs. The duty is to have a sufficiency of school places to meet parent demand across the borough. School place planning sets a strategic framework in which the LA and every school can operate, requiring annual review and decisions to be agreed with individual schools and trusts to adjust supply, and to inform timely capital investment and building decisions and negotiations with the DfE.
- 2. The LA place planning duty to ensure sufficient places to meet demand covers all schools, Community, Foundation, Voluntary Aided and Academy. Most secondary schools and half of all primary schools are still full, so the cumulative impact of a slight decline has been a larger decline in rolls in a small number of schools but spread across the borough. All special schools and Special Resourced Places (SRPs) in mainstream have filled due to the rise in pupils with Education Health Care Plans (EHCPs).
- 3. Primary rolls overall have continued the slight decline seen each termly census since May 2019, a total 3.1% decline in three years. Due to this decline in primary rolls, Officers are liaising with 3 schools (1 Community and 2 Foundation) to confirm if Published Admissions Number (PAN) reductions should be proposed in Autumn 2022; proposals would be made by the Council for the community school and by the governors of the community schools.
- 4. In secondary schools, the number of children on roll has increased in line with projections. Further work is underway on the future planning to meet the forecast need for additional secondary school places and to ensure there will be sufficient secondary Year 7 places.
- 5. To meet the growing demand for special school places, a large programme of capital works to expand and create new special schools and units in the Borough is being progressed linked to the DSG Safety Valve discussions with the DfE.
- 6. Following a consultation with stakeholders, a policy on Successful, Sustainable, Viable Schools: Infant & Junior Amalgamation was submitted to Cabinet on the 1st September for approval. The principal objectives of amalgamating Infant and Junior schools are to provide a continuous primary education across the Key Stages and provide a unified management structure within a single school ethos, making more effective and efficient use of resources.

RECOMMENDATIONS

- 7. That the Children, Families and Education Select Committee:
 - Note the update and actions underway to support parents and schools.
 - Question officers about the update.

SUPPORTING INFORMATION

Strategic Context

- 8. The large size of the borough means different schools serve different local communities, some including cross-LA populations with our 7 neighbouring LAs (3 London boroughs, 3 Counties and 1 Met). The birth rate has declined, and we project that it will continue to decline until 2022/23. Most schools are graded good or outstanding by Ofsted and 53% of primary and 61% of secondary schools are full. Overall trends are of a plateau or decline in primary rolls with a slight increase in secondary rolls for at least 6 years. In some areas and schools these trends are amplified but in a few are contrary to the overall picture, due to the high popularity of some schools in both primary and secondary meaning they will always fill (albeit sometimes from further away) and the unpopularity of a few others.
- 9. The national and local impact of Covid-19 on schools and on families has led to volatility in school rolls and changes that may be temporary or may signify new trends. A few schools face challenging decisions to manage budgets and staffing and class sizes.
- 10. Appendix 1, 2 and 3 include a map of the 14 Primary Planning areas, two secondary planning areas, north and south of the A40 and all Hillingdon schools.
- 11. Demand is estimated by the number of pupils living in each planning area of the borough and by the patterns of parental choice in their preferences for admissions and of new housing and cross-borough movements, with our seven neighbouring LAs and beyond.
- 12. The May 2022 school census has only just been shared with Officers (08.08.22) and is not yet fully analysed. The 2020 and 2021 projections are still being checked against the new rolls. Appendix 4 includes the individual school rolls data. The chart below shows the May 2022 total rolls by phase of schools.

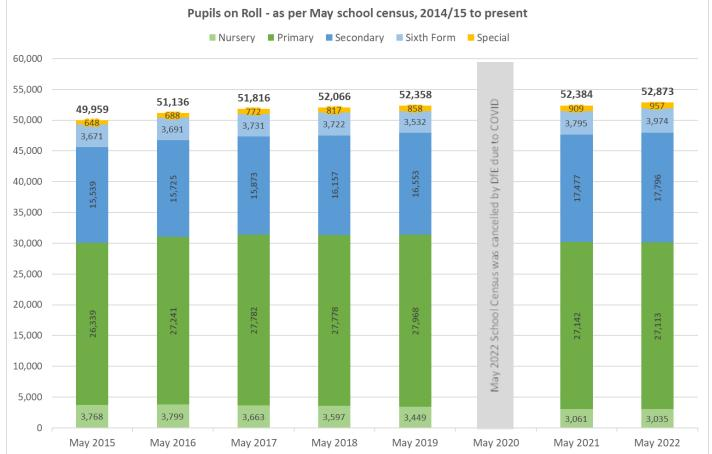


Chart 1 - Pupils in Hillingdon schools, May Census 2014/15 – 2021/22

Note: The 2 UTCs and 2 Studio Schools that operate at Year 10-13 are included within Secondary and Sixth Form.

Primary Schools

- 13. In the primary phase, offers for Reception in September 2022 on National Offer Day were lower than projected by approximately 220. Most secondary and over half of primary schools are full with high preferences and waiting lists, which slightly distorts the pattern of admissions within and between planning areas, as does the re-opening of Nanaksar at 4FE in 2020 and move into its new building in Spring 2022, after a temporary cessation of intakes. Surplus places have risen overall, with concentrations in just a few primary schools across the Borough.
- 14. The level of vacancies is too high, despite reductions in Reception Published Admission Numbers (PAN) in recent years. Ideally, we would have an 8% operating margin of vacancies in the 4,551 total Reception Published Admission Numbers (PAN). It is currently around 16%.
- 15. Pupil numbers are still moving but around 30 schools have some vacancies in Reception and other years. About another 9 schools have higher levels of vacancies over 30 in Reception and in other year groups. Parental preferences have sharpened there is very high demand for some schools but far less for others. There are no plans to expand any more primary schools. The admissions process is designed for the computer to match pupils to the highest available of their preferences and they are notified if a higher preference place later becomes available– hence some movement continues as parents choose to take up new offers. Parents without any of their preferences being met are made an offer that is a reasonable distance from their home,

but they cannot be forced to accept it, though they must secure education for their child. Some choose to travel a distance for a school or to home educate. The table below summarises:

Hillingdon Primary Census of school rolls	R	1	2	3	4	5	6	TOTAL Pri
May. 2021	3,856	3,894	3,887	3,793	3,935	3,940	3,837	27,142
May. 2022	3,825	3,874	3,874	3,888	3,792	3,937	3,923	27,113
change in 2022	- 31	- 20	- 13	+ 95	- 143	- 3	+ 86	- 29
% of 2021	- 0.8%	- 0.5%	- 0.3%	+ 2.5%	- 3.6%	- 0.1%	+ 2.2%	- 0.1%
Cohort loss (e.g. Y1 from previous year R)	n/a	+ 18	- 20	+ 1	- 1	+ 2	- 17	- 17
Projection for 2021/22 (from SCAP 2021)	3,920	3,848	3,864	3,913	3,809	3,942	3,926	27,222
Actual May 2022 diff. from projection	- 95	+ 26	+ 10	- 25	- 17	- 5	- 3	- 109
Actual May 2022 % diff. from projection	- 2.5%	+ 0.7%	+ 0.3%	- 0.6%	- 0.4%	- 0.1%	- 0.1%	- 0.4%

Table 1 - Hillingdon Primary School Rolls - May Census 2022 compared to 2021

- 16. The School Place Planning team is meeting with relevant schools to support and help their staff and budget planning, and co-ordinating with Education Advisors and SEN colleagues as relevant.
- 17. Officers and schools have agreed draft proposals for the legal Published Admissions Number (PAN) reductions in 3 schools to be formally consulted in Autumn 2022 to reduce the surplus by 30 in each case and help financial and class management in those schools. These are each subject to a final review of rolls in September and final Governor/ Trust and Member approval. Overall, the physical capacity will remain and enable future flexibility to meet changes in demand across the borough. If agreed, the changes will be published in 2023 for those applying to start in September 2024.
- 18. This is in addition to the reductions in primary PAN of 30 places (one form of entry) agreed at Cabinet 17th February 2022 in four community schools and in five foundation and academy primary schools and also in one foundation secondary school to take effect September 2023 a total reduction of 270 places in primary and 30 places in secondary.
- 19. The law promotes parental choice and an admissions authority can agree a temporary higher figure for a year at a time if demand rises with no need to consult, so with immediate effect. This will help manage future rising demand. No actual physical capacity will be removed. There will be changes in the pattern of family movements after Covid-19 due to changes in housing availability and costs (and relative to other areas) and employment patterns. Some parents choose to move to access good or outstanding schools.
- 20. The LA is working closely with 3 primary schools to create special resourced provision (SRPs) for pupils with EHCPs, the largest pockets of surplus places after PAN reductions. Monitoring continues in other schools that may also have this capacity in the next few years.

Secondary Schools

- 21. The secondary phase is under pressure from continuing increased demand in Year 7 for the next six years at least. For the 4th year, all but four schools offered 100% of their places for September 2022, and extra temporary places were required to make offers to all parents across the borough.
- 22. The current cohorts in primary are larger than the 2021 intake with higher numbers in primary cohorts than the current total Year 7 PAN of 3,707. One planned secondary expansion (Harlington) is scheduled to be completed for September 2023 entry but the DfE has put the proposed new free school, Bishop Arden, on hold.
- 23. Secondary rolls are far less linked to locality than primary, and more to parental preferences and perception of the education experience, high standards, faith and their willingness to travel to a school of choice (and away from a nearer school that does not meet these criteria). The popularity of schools is always relative to each other (or to further away choices) and changes each year.
- 24. The year group moving up from primary to start in Year 7 in September 2022 is the largest yet (86 more than for September 2021) and further checking is underway with neighbouring boroughs on their capacity changes. In September 2022 discussions will take place with our secondary schools to identify where potential temporary extra places could be added to meet likely high demand in 2023. In September 2022 discussions will take place with our secondary schools to identify where potential temporary extra places could be added to meet likely high demand in 2023. In September 2022 discussions will take place with our secondary schools to identify where potential temporary extra places could be added to meet likely high demand in 2023 and 2024.
- 25. Secondary rolls are high, and many schools are full in every year group or have exceeded their PAN. Year 7 intakes and total secondary rolls have grown since 2018 as higher numbers moved up from primary. Secondary schools have expanded far less than primary schools did over the ten plus years of primary expansions. The total of the secondary Year 7 PAN is 3,707 which is 844 pupils lower than the Primary total PAN. So, the secondary PAN is lower than each of the year groups currently in primary. The table below summarises:

Hillingdon Secondary	7	8	9	10	11	12	13	TOTAL Sec	LITC & Studio	GRAND TOTAL
Census of school rolls	,	Ŭ	3	10	11	12	13	TOTAL SEC	ore & studio	GRAND TOTAL
May. 2021	3,599	3,658	3,346	3,219	3,171	1,838	1,575	20,406	812	21,218
May. 2022	3,580	3,594	3,603	3,317	3,221	1,887	1,698	20,900	784	21,684
change in 2022	- 19	- 64	+ 257	+ 98	+ 50	+ 49	+ 123	+ 494	- 28	+ 466
% of 2021	- 0.5%	- 1.7%	+ 7.7%	+ 3.0%	+ 1.6%	+ 2.7%	+ 7.8%	+ 2.4%	- 3.4%	+ 2.2%
Cohort loss (e.g. Y8 from previous year Y7)	n/a	- 5	- 55	- 29	+ 2	- 1284	- 140	- 1511	n/a	n/a
Projection for 2021/22 (from SCAP 2021)	3 610	3,580	3,651	3,364	3,230	1,927	1,659	21,021	816	21,837
Actual May 2022 diff. from projection	- 30	+ 14	- 48	- 47	- 9	- 40	+ 39	- 121	- 32	- 153
Actual May 2022 % diff. from projection	- 0.8%	+ 0.4%	- 1.3%	- 1.4%	- 0.3%	- 2.1%	+ 2.3%	- 0.6%	- 4.1%	- 0.7%

Table 2 - Hillingdon Secondary School Rolls - May Census 2022 compared to 2021

- 26. The LA does projections of numbers looking at actual primary pupils, new housing and crossborough movements but these assume each school will be equally full and popular, hence the need to add a margin.
- 27. The LA must review cross-borough flows with the 7 neighbouring LAs. Until 2018 these were equal overall or a slight net 'importer' at year 7 intake. Since then, 'imports' have decreased to 10.6% as most schools in the borough have been popular and recruit from smaller distances, and 'exports' of resident pupils to schools in other LAs have increased to 14.2% of residents, so the LA is a net exporter. In recent years neighbouring LAs have warned they too have rising numbers and their schools are under increasing pressures so distance criteria will mean fewer Hillingdon Pupils will secure places in 2022 onwards. Parental Preferences are still low for a few schools, adding pressure on parent choice in some areas of the borough. As parents cannot be forced to accept a place it means a shortage of actual places residents will take u up.
- 28. Currently there are two projects to add permanent secondary places to meet demand being progressed that were bids in 2015-16 and are funded and managed by DfE:
 - Expanding Harlington School by 1.5 forms of entry 45 places each year from 2023. This is part of the complete rebuilding of the school and library.
 - Reviewing the need for the new Bishop Arden Free school +6FE 180 places each year with the DfE. It will have no faith admissions criteria, distance will be the main criteria, though it is to be part of a Church of England Trust their aim is to 'bring together pupils of all faiths and of none'.
 - Both of these new build schools will also have new units for secondary aged pupils with ASD who would have some integration into mainstream and also specialist teaching and support.

Special Schools

- 29. Special schools are under pressure from rising demand from pupils with EHCPs who require a special place. This reflects national policy and is creating huge planning and financial pressures in every LA. Currently all seven special schools in the LA are full as demand and new entrants has been continuous throughout the year, not just at the normal ages of transfer. The largest growth is in pupils with autism conditions, many with other complex needs. Temporary extra places have been added to meet demand in most schools.
- 30. In May of the total 957 pupils on roll, 81% were Hillingdon residents. A special school must be designated to meet the needs of the pupil as set out on the EHCP and due to this some residents are placed in other LA schools and some in independent placements. The process includes parental preference as well as LA consideration of the best placement to meet each individual pupil's need. Parents have a right to request a placement in mainstream with adaptions to meet the pupils needs.
- 31. The total rolls of the seven special schools in May 2022 of 957 have been shared in Appendix 4 and shows a rise of 48 in a year, 5.3%. The summary is shown in the table below:

Table 3 - Hillingdon Special School Rolls - May Census 2022 - Totals by year group

	N2	R	1	2	3	4	5	6	7	8	9	10	11	12	13	14	TOTAL
All 7 Schools	5	27	36	62	69	70	78	78	87	78	70	82	70	64	40	41	957

- 32. Closer planning is underway between Officers in place planning and SEN with schools and Trusts and DfE.
- 33. Officers are reviewing more options to 'repurpose' unused mainstream education places for SEN and will bring those forward in the autumn to the Lead Member. It is neither easy nor quick to match supply and demand to meet the needs. For example, many primary schools have only 3 empty classrooms which is not enough to create a viable satellite of a special school. The nine primary SRPs and four secondary SRPs are also near full, and officers are considering the ongoing demand and where expansions may be possible for September 2022 and future years.

DfE and Priority School Building Programme 2 (PSBP) Projects

The DfE is directly managing and funding 6 projects under Priority School Building Programme Phase 2 (PSBP2) and a further 6 projects under the Free Schools Programme. These projects total a significant DfE investment and help ensure the Council as an education authority meets its statutory duty to provide sufficient places, and to promote high standards of education and fair access to education.

Location	Description	Description Type Phase of Education		Number of additional places to be created	Project due to open
Nanaksar	New Free School	МАТ	Primary	840	February 2022
Orchard Hill Academy Trust			Secondary	45	April 22
Eden Academy Trust	New Free school - Grand		Primary	80	Phase 1 Sept 2023 Open Sept 2024
Eden Academy Trust	New Free school to replace Grangewood: Pinn River	МАТ	all-through age 4-19	80	Sept -25
Bishop Arden Free school	Free School	MAT	Secondary		Sept 24/25

Table 4 - DfE and PSBP Projects

				6FE & 6th form	
The Skills Hub AP OHCAT	Free school - Replace with new build sharing YPA site - total 120 places	МАТ	Secondary	73 +	Jan 2023
Harlington School	Rebuild and expand by 1.5fe to 8FE	Foundation	Secondary	45 each year	Sept 2023
Meadow Special School	Rebuild	Community	Secondary SEN	0	Sept 2022
Queensmead	Partial rebuild	MAT	Secondary	0	Sept 2021
Douay Martyrs	Partial rebuild	Academy	Secondary	0	Oct 2022
Minet Infant School	Rebuild	Maintained Community	Primary	0	Sept 2024
Minet Junior School	Rebuild	Maintained Community	Primary	0	Sept 2024

DfE Project delays

- 34. Due to a combination of factors from Brexit to Covid, the DfE are experiencing delays with two projects (both within the Eden Academy Trust) that are funded directly by them and linked to the deficit recovery plan.
- 35. A new primary special free school building is progressing at Grand Union Village, in the south of the borough. This development is interdependent with the new Pinn River, in the north on the Grangewood site. All new places with high quality facilities for both primary and secondary PMLD and SLD pupils in both the north and south were schedule to open in Sept 2024.
- 36. Pinn River an all-age school is planned to meet the needs of pupils with visual and other sensory impairments, replacing and expanding current provision at Sunshine House. Currently pupils leave Sunshine House at age 14 and have to be placed out of the borough and this will meet their needs better and also reduce costs, with up to £50,000 per pupil annual saving. Sunshine House School legally closed and the pupils have gone onto the rolls of Grangewood or Moorcroft, but the LA, Trust, DfE and RNIB as owner agreed a request for the Sunshine House building to continue in use with 50 pupils until Pinn River was built and open. The sale of the property was planned for 2024 and further delays with the build may mean these places are lost and alternatives will need to be identified if the Trust is no longer permitted to use Sunshine House.
- 37. The Bishop Arden project is currently on hold with the DfE and this has been delayed further due to the recent Ofsted grade awarded to the Bishop Ramsey School of Requires Improvement (RI) which was previously Outstanding. Officers will be liaising with colleagues in the DfE after the Summer recess in support of the project going ahead due to demand ahead of any recommendation for ministerial approval.

School Place Planning and Education Capital Developments

- 38. Hillingdon has the 8th highest total school roll of the 32 London boroughs (previously 7th), with a slight rise in rolls from January 2022 to May 2022, suggesting there may now be some stability after several years of volatility as families moved after Brexit and the Pandemic. Offers have been made to all applications received for Year 7 places in September 2022, with six academies agreeing to add extra places above their normal intake, their Published Admissions Number (PAN).
- 39. Many primary schools still have some empty spaces, but most of their classes have 25 or more pupils, so are financially viable. A few schools have too many spaces and too many classes below 25 and officers continue to support them to resolve this mismatch of supply and demand. In Autumn 2022, 3 schools are due to propose to reduce their PAN by 30 and begin statutory consultations this reflects changing parental demand. Schools will still meet all the local need for places, but each can better focus resources to their pupils to promote achievement and enjoyment in schools.
- 40. Extra specialist places are needed in Hillingdon in the next few years to meet the rising demand and gaps in need and to minimise use of independent provision and long travel for residents. The aim is to maximise the use of local education spaces and promote integration of pupils into mainstream where possible. Following discussions, new projects were selected that can be delivered in partnership with schools and academies that have surplus physical capacity and have commitment to inclusion and expertise in managing change. Plans are underway to adapt the largest groups of surplus physical capacity in four primary and one secondary school, to create new extra places for pupils with special needs.

Dedicated Schools Grant (DSG) deficit recovery safety valve agreement

- 41. Rising demand and costs has put pressure on the Dedicated Schools Grant (DSG) and the LA has developed a DSG Deficit Recovery Programme with a 'safety valve' agreement with the DfE linked to bids for revenue and capital funding. This is a key strategic priority for the Council, underpinned by sufficient resource and capability to ensure timely and successful delivery.
- 42. The purpose of the recovery plan is to:
 - Put mainstream inclusion and high-quality SEND services at the heart of education in Hillingdon.
 - Reduce total costs of special placements
 - Add more specialist places in the borough
 - Embed financial sustainability
 - Reduce the in-year deficit in 2021/22 as far as possible
 - Eliminate the in-year deficit completely by 2024/25, and no later than 2025/26
- 43. A new bid for additional capital grant was made in March 2022 to deliver the projects in the DSG Deficit Recovery Programme which was agreed. The table below provides a summary of the proposed projects that have been included in the bid. In total there are 9 projects.

Table 5 - DSG projects

Location	Description	Туре	Phase of Education	Number of additional places to be created	Project due to open
Meadow High School	Create a satellite unit at the Harefield Academy site and the replacement of the modular units at Meadow. Both open Sept 2023	Community Special School	Secondary	98	Complete to open 1st phase site 2023 and fully in Sept 2024
Eden Trust: Grangewood Primary	The Eden Trust to open a temporary MLD Unit at Pinkwell Primary School		Grangewood Primary	16	Sept 2022
& Moorcroft Secondary	for extra Grangewood and Moorcroft pupils from Sep 2022	Academy Special	Moorcroft Secondary	24	Sept 2022
Wood End Park Primary Academy	New ASD Unit to open Sept 2023	Academy Primary	Primary	24	Sept 2023
Ruislip Gardens Primary School	Specialist Early Years Assessment Base. Adaptions to remodel primary school from 3FE to 2FE and create the space for the unit. Open Sept 2023	Community Primary School	Primary	16	Sept 2023
Ruislip Gardens Primary School	New ASD SRP integrated into school, working alongside the Early Years Assessment Base. Open Sept 2023.	Community Primary School	Primary	12	Sept 2023
Charville Primary Academy	New ASD SRP. Remodel primary school from 3FE to 2FE to create space for SRP. Open Sept 2023	Academy Primary	Primary	16	Sept 2023

Orchard Hill Special Further Education College - Independent post- 19 (Brookfield Adult Education Centre)	Lease of Brookfield Adult Education Centre site to Orchard Hill Special for use as a Further Education College. Open Sept 2022.	Independent Special College multi-site	Post 16	30	Sept 2022
New Special Free School Bid		Site to be confirmed	Primary	180	Sept 2025 or later
Pinkwell Primary School	Agree permanent status beyond 2024 of the temporary unit used by Eden Trust 2022-24. Adaption to create unit linked to on-site primary school	Academy	Primary	TBC	Sept 2024
			Total	416	

44. In 2020 the Government announced their intention to rebuild 500 schools in the worst condition over a 10-year period, this programme is called School Rebuilding Programme. The first 100 schools including in the programme were announced in 2021 based on the information held by the Department for Education (DfE) Condition Data Collection surveys carried out in 2017. Rosedale College was approved in 2021 list and officers have joined early discussions with the School and DfE as the initial feasibility stage starts. The LA made a bid in for Hedgewood School, the only primary maintained school within the borough and a there has since been a site visit to consider the application.

Infant and Junior Amalgamation Policy

A consultation on a Hillingdon Infant and Junior Amalgamation policy was held from Wednesday 18th May 2022 to Friday 17th June 2022 requesting Headteachers, SLT, staff and Governors to take the opportunity to review and comment on the policy. The outcomes were presented to Cabinet on the 1st September 2022 with recommendations to approve the document which were which has since been agreed subject to the call in period.

- 45. The principal objectives of amalgamating Infant and Junior schools are to provide a continuous primary education across the Key Stages and provide a unified management structure within a single school ethos, making more effective and efficient use of resources.
- 46. The council has 20 Infant and Junior Schools within the borough, all of whom would benefit from amalgamating and becoming primary schools. 4 schools recently went through the amalgamation process and became primary schools in September 2021.
- 47. The London Borough of Hillingdon will require Governing Bodies of all separate infant and junior schools to consider amalgamating their two linked schools when one or more of the following 'trigger circumstances' occur, unless there are compelling and overriding reasons:

- A headteacher vacancy arises in either or both schools.
- Total pupil numbers in either school are 25% or more below the Published Admission Number.
- Ofsted inspection in one of the schools identifies a 'Requires Improvement' judgement.
- One or both of the schools cannot set a balanced budget or has financial problems.
- One or both of the schools involved is judged to be a 'School causing concern' by the London Borough of Hillingdon.
- One or both schools have PANs or are recruiting at below two forms of entry making the individual schools relatively small and at risk of becoming unviable within the Hillingdon funding context.
- Other pressures whereby the educational provision would be improved through amalgamation such as provision of SEN support, staff recruitment and retention or issues linked to the buildings

Financial Implications

The financial implications are being reviewed of the different options for meeting future demand for special school places, both capital and revenue, as part of the Council's budget setting process, and the DSG Safety Vale Submission to the DfE.

Background Papers

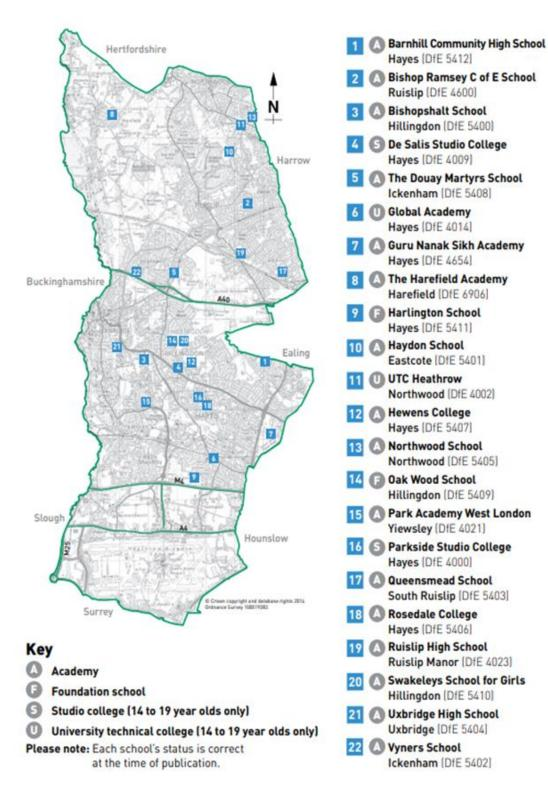
None.

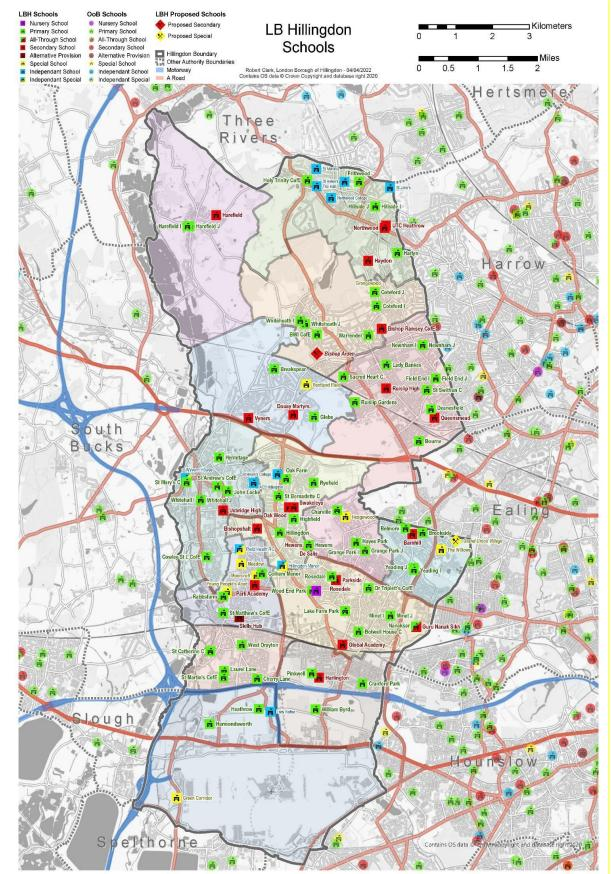
Appendix 1 - Primary Planning Areas (PPA 1-14)



- 1. Harefield
- 2. Frithwood, Harlyn, Hillside, Holy Trinity CofE
- 3. Bishop Winnington Ingram CofE, Coteford, Warrender, Whiteheath
- 4. Breakspear, Glebe
- Bourne, Deanesfield, Field End, Lady Bankes, Newnham, Ruislip Gardens, Sacred Heart RC, St Swithun Wells RC
- Cowley St Laurence, Hermitage, John Locke Academy, St Andrew's CofE, St Andrews Park CofE, St Mary's RC, Whitehall
- Highfield County, Hillingdon, Oak Farm, Ryefield, St Bernadette's RC
- 8. Charville, Grange Park, Hayes Park, Hewens
- 9. Belmore, Brookside, Yeading
- 10. Colham Manor, Rabbsfarm, St Matthew's CofE
- Botwell House RC, Dr Triplett's CofE, Guru Nanak Sikh, Lake Farm Park Academy, Minet, Nanaksar Sikh, Rosedale College, Wood End Park
- 12. Cranford Park, Pinkwell, William Byrd
- 13. Harmondsworth, Heathrow
- Cherry Lane, Laurel Lane, St Catherine's RC, St Martin's CofE, West Drayton

Appendix 2 – Map of Hillingdon Secondary Schools





Appendix 3 – Map of all LBH Schools

Appendix 4 – May 2022 Census

Nursery School & Nursery Units at Infant / Primary Schools	N1	N2	Total
McMillan		148	148
Belmore		58	58
Botwell House		76	76
Bourne		28	28
Breakspear		49	49
Brookside	19	39	58
BWI		21	21
Charville		59	59
Cherry Lane	15	49	64
Colham Manor P		98	98
Coteford I		53	53
Cowley & St Laurence		35	35
Cranford Park		80	80
Deanesfield		70	70
Dr Triplett's		42	42
Field End I		91	91
Frithwood		30	30
Glebe		46	46
Grange Park I		84	84
Harefield I		57	57
Harlyn		41	41
Harmondsworth		26	26
Hayes Park		65	65
Heathrow		32	32
Hermitage		47	47
Hewens Primary	12	29	41
Highfield		30	30
Hillingdon		66	66

Hillside I		58	58
John Locke		54	54
Lady Bankes P		63	63
Lake Farm Park		67	67
Laurel Lane	28	37	65
Minet I		116	116
Newnham I		47	47
Oak Farm P		60	60
Pinkwell		50	50
Rabbsfarm		44	44
Rosedale Primary	9	37	46
Ruislip Gardens		37	37
Ryefield		55	55
Sacred Heart		51	51
St Andrew's		22	22
St Bernadette's		35	35
ظ St Catherine's		25	25
St Martins		18	18
→ St Mary's		31	31
St Matthew's		38	38
St Swithun Wells		28	28
Warrender	6	36	42
West Drayton Academy		50	50
Whitehall I		67	67
Whiteheath I		51	51
William Byrd Academy		56	56
Wood End Park		58	58
Yeading I		106	106
	89	2,946	3,035

Infant Schools	School PAN	School Physical Capacity	R	1	2	Total
Coteford I	81	248	57	64	65	186
Field End I	120	360	81	80	93	254
Grange Park I	120	360	88	87	109	284
Harefield I	90	270	54	57	63	174
Hillside I	90	270	57	60	53	170
Minet I	120	360	113	119	86	318
Newnham I	90	270	90	86	89	265
Whitehall I	120	360	105	94	119	318
Whiteheath I	90	270	89	80	90	259
Yeading I	120	360	120	106	114	340
-	1,041	3,128	854	833	881	2,568

	1,041	3,128	85	4	833	881	2,56
Junior Schools	School PAN	School Physical Capacity	3	4	5	6	Total
Coteford J	81	330	76	71	69	80	29
Field End J	120	480	88	88	94	92	36
Grange Park J	120	480	106	88	108	99	40
Harefield J	90	360	59	60	64	83	26
Hillside J	60	360	60	50	62	60	23
Minet J	120	480	107	111	112	96	42
Newnham J	90	360	91	89	89	90	35
Whitehall J	120	480	85	94	87	106	37
Whiteheath J	90	360	80	75	85	86	32
Yeading J	128	504	118	117	117	119	47
	1,019	4,194	870	843	887	911	3,51

Primary Schools	School PAN	School Physical Capacity	R	1	2	3	4	5	6	Total
Belmore	90	630	78	86	77	83	78	63	79	544
Botwell House	90	630	90	90	90	90	88	90	90	628
Bourne	30	270	26	30	27	29	28	25	28	193
Breakspear	90	630	77	88	90	82	76	90	90	593
Brookside	90	630	35	41	41	48	46	55	50	316
BWI	30	420	22	22	30	28	33	29	35	199
Charville	90	660	46	53	49	70	55	61	68	402
Cherry Lane	90	660	84	86	85	86	88	83	87	599
Colham Manor P	90	630	88	89	85	82	70	87	79	580
Cowley & St Laurence	60	420	54	59	58	52	50	59	51	383
Cranford Park	120	840	116	119	111	119	117	118	113	813
Deanesfield	90	630	89	86	88	91	92	84	93	623
Dr Triplett's	60	420	61	58	57	60	59	60	57	412
Frithwood	60	420	54	56	52	56	55	58	56	387
Glebe	90	630	87	89	82	85	91	82	87	603
Guru Nanak Academy	60	450	56	55	60	60	59	90	62	442
Harlyn	90	630	54	60	53	60	60	87	85	459
Harmondsworth	30	210	29	29	28	23	30	29	26	194
Hayes Park	90	620	80	86	90	89	91	91	91	618
Heathrow	60	420	58	56	58	59	54	58	51	394
Hermitage	60	420	60	61	60	60	59	60	61	421
Hewens Primary	60	420	58	56	47	56	55	60	60	392
Highfield	60	420	30	58	40	24	43	58	60	313
Hillingdon	90	630	91	89	90	89	89	88	91	627
Holy Trinity	30	210	29	30	30	29	27	27	25	197
John Locke	90	630	90	84	89	86	81	79	66	575
Lady Bankes P	90	360	84	71	88	87	77	90	87	584
Lake Farm Park	90	630	90	90	92	92	91	86	75	616
Laurel Lane	60	420	42	49	51	42	33	26	53	296
Nanaksar	120	840	20	47						67

Oak Farm P	90	270	89	90	73	72	76	76	87	563
Pinkwell	90	1050	78	71	80	78	77	76	75	535
Rabbsfarm	90	630	88	88	88	78	83	76	64	565
Rosedale Primary	60	450	57	40	47	58	59	57	59	377
Ruislip Gardens	90	630	37	34	46	48	46	37	54	302
Ryefield	60	630	58	49	50	59	57	59	60	392
Sacred Heart	90	630	90	90	90	89	89	90	90	628
St Andrew's	30	210	22	25	30	28	25	24	24	178
St Bernadette's	60	420	50	51	60	60	58	58	54	391
St Catherine's	30	210	30	30	29	29	27	30	24	199
St Martins	60	630	41	45	48	44	41	34	28	281
St Mary's	30	210	30	30	29	31	30	29	30	209
St Matthew's	60	420	60	60	54	56	54	60	58	402
St Swithun Wells	30	210	30	25	30	29	30	30	29	203
Warrender	60	420	60	55	60	60	29	30	30	324
West Drayton Academy	90	630	89	90	90	88	89	82	83	611
William Byrd Academy	90	660	90	72	77	73	77	82	77	548
Wood End Park	150	1050	94	123	114	121	127	147	130	856
80	3,510	25,190	2,971	3,041	2,993	3,018	2,949	3,050	3,012	21,034

Secondary Schools	School PAN	School Physical Capacity	7	8	9	10	11	12	13	Total
Barnhill Community	240	1428	249	264	241	247	236	142	148	1,527
Bishop Ramsey	186	1244	186	186	216	183	186	158	142	1,257
Bishopshalt	186	1311	186	187	188	187	186	188	186	1,308
Douay Martyrs	270	1297	269	259	255	235	246	137	113	1,514
Guru Nanak Academy	210	1150	210	180	179	180	181	96	102	1,128
Harefield Academy	90	1050	34	51	59	61	64	36	15	320
Harlington	195	1156	193	241	194	196	193	148	80	1,245
Haydon	300	2040	284	242	288	272	267	200	194	1,747
Hewens College	120	690	93	101	112	82	73	3	8	472
Northwood	180	1080	179	179	181	177	170	53	45	984
Oak Wood	270	1629	180	230	234	197	174	55	27	1,097
Park Academy	180	1260	172	153	170	106	117	47	37	802
Queensmead	240	1466	241	238	241	240	237	123	112	1,432
Rosedale College	200	1260	190	175	140	144	138	42	39	868
Ruislip Community	210	1300	211	209	214	178	181	114	120	1,227
op Swakeleys	240	1550	238	234	231	230	178	115	120	1,346
Uxbridge High	230	1298	225	228	222	221	214	118	82	1,310
Vyners	240	1451	242	244	245	184	180	125	133	1,353
	3,787	23,660	3,582	3,601	3,610	3,320	3,221	1,90 0	1,703	20,937

UTC / Studio Colleges	School Physical Capacity	9	10	11	12	13	14	Total
DeSalis Studio College	300	45	44	36	15	7		147
Parkside Studio College	300	11	18	30	2			61
The Global Academy	400		56	70	120	91	11	348
UTC Heathrow	600		39	46	86	57		228
	1,600	56	157	182	223	155	11	784

Pupil Referral Unit	7	8	9	10	11	Total
The Skills Hub	4	13	19	25	57	118
	4	13	19	25	57	118

Special Schools (including nursery units)	N2	R	1	2	3	4	5	6	7	8	9	10	11	12	13	14	Total
Grangewood	5	17	16	18	18	20	15	18									127
Hedgewood		10	16	31	36	33	37	26									189
မှု Meadow									36	34	22	39	31	35	26	28	251
Moorcroft (Eden)									15	18	22	17	14	13	8	11	118
Pentland Field			4	4	7	7	11	12	23	13	15	17	11	16	6	2	148
The Willows				9	8	10	15	22									64
Young People's Academy									13	13	11	9	14				60
	5	27	36	62	69	70	78	78	87	78	70	82	70	64	40	41	957